



Model 223 Ultra High Purity Flow-Through Pressure Transducers

Features

- Superior stability avoids downtime
- EMI/RFI immunity prevents false shutdown
- Sturdy design allows trouble-free installations
- Minimal torque effect
- High burst pressure ratings
- Easy purgeability
- CE and RoHS compliant

Applications

- High purity gas delivery systems
- Semiconductor process tools
- Pharmaceutical & biotech process
- Gas cabinets

Setra's model 223 ultra-high purity pressure transducer is designed for the most damaging specialty gas monitoring and control applications, where construction integrity, purity and performance cannot be sacrificed.

The 223 has a small, streamlined sensor chamber for easy purgeability. The sensor and thermal stability, especially in transient temperature conditions resulting from flowing gases. Isolation of the sensing element from the pressure fitting virtually eliminates any torque effect.

Setra's variable capacitance

This superior mechanical and thermal stability is achieved through Setra's patented variable capacitance sensor. Its fundamentally simple design features a 316L VIM/VAR stainless steel sensor passivated to Ra (7 Ra max) finish, which eliminated surface irregularities and provides the proper surface chemistry for corrosion resistance, and an insulated electrode plate fastened to the center of the sensor diaphragm, forming a variable capacitor. As pressure increase or decreases the capacitance changes. This change in capacitance is detected and converted to a linear analog signal by Setra's unique electronic circuit. Various tube diameters are available with optional face seal fittings. Sturdy construction allows for trouble-free instillation and high tolerance of system torsion and welding effects, providing confident installations.

Model 223 transducers are able to endure bake out to 185°F (85°C), without affecting calibration. Every sensor is mass spectrometer helium leak tested to $1 \times 10^{\circ}$ ATM.CC/sec.

This ultra-high purity series is based on Setra's proven capacitive sensing technology and the highly accurate and stable voltage or current output signals are virtually EMI/RFI immune.

After manufacture and assembly, Setra's ultra-high purity pressure transducers are flushed with deionized water, purged with high-purity heated nitrogen, baked, double bagged, backfilled with nitrogen and sealed, prior to shipping.





Specifications

Electrical data (voltage)

Circuit	3-Wire
Excitation	10 to 30 VDC for 5V FSO 13 to 30 VDC for 10 VFO
Output ³	0-5 VDC or 0.2-5.2 VDC ⁴ 0-10 VDC or 0.2-10.2 VDC ⁴
Current consumption	<8mA

Electrical data (current)

Circuit	2-Wire
Output⁵	4-20 mA ⁶
External load	0 to 800 ohms
Min. supply voltage (VDC)	10 + 0.02x (resistance of receiver plus line)
Max. supply voltage (VDC)	30 + 0.004x (resistance of receiver plus line)

Approvals

Non-Incentive	Certified for use in potentially hazardous locations
North America	Optional ETL certified as conforming to UL 1604 available for units ordered with 4 to 20 mA current output (select N1 option)
Europe	Optional ATEX 94/9/EC approval available for units ordered with 4 to 20 mA current output (select N1 option)

Pressure media

Gases or liquids compatible with 316L stainless steel

¹RSS of non-linearity, non-repeatability and hysteresis ²Operating temperature limits of the electronics only. Pressure media temperature may be considerably higher or lower. ³Calibrated into a 50K ohm load, operable into 5000 ohm load or greater ⁴zero output factory set to with ±25mV (for 5 VDC output) or ±50mV (for 10 VDC output).

Specifications subject to change without notice

Pressure ranges

0 psig or -14.7 psig to:	0 bar or -1 bar to:	Proof pressure (psig)	Design pressure* (psig)	Burst pressure (psig)
25	1.7	50	180	1500
50	3.4	75	365	3000
100	7.0	150	365	3000
250	17	350	600	5000
500	35	650	900	7500
1000	70	1250	1500	7500
3000	200	3500	3000	10,000
- 14.7 to 85.3		150	365	3000
-14.7 to 235.3		350	600	5000
-14.7 to 985.3		1250	1500	7500
-14.7 to 2985.3		3500	3000	10,000

Note: Setra quality standards are based on ANSI-Z540-1. The calibration of the product is NIST traceable.

Proof Pressure: The maximum pressure that may be applied without changing performance beyond specifications (±1% FS zero shift). Burst Pressure: The maximum pressure that may be applied to the positive pressure port without rupturing the sensing element. Design Pressure calculated per ASME BPVC.IV-2015 HG-502.3

Environmental data

Operating temperature ²	-40° to +185°F (-40° to +85°C)
Storage temperature	-40° to +185°F (-40° to +85°C)

Current unit ordered w/option N1

Operating temperature	-22 to +176°F (-30 to +80°C)
Storage temperature	-22 to +176°F (-30 to +80°C)

Thermal effects

Compensated range	+15° to +150 °F(-9° to +65°C)
Zero shift %FS/100°F(%FS/50°C)	2.0 (1.8)
Span shift %FS/100°F(%FS/50°C)	2.0 (1.8)
Warm-up shift	0.1% FS total

Physical description

Case	Stainless steel
Electrical connection	6ft. multi-conductor cable, bayonet, 9-pin or 15-pin D-sub connector
Pressure fittings	See ordering information
Zero/span adjustments	Side access
Weight (approx.)	5.6 ounces (160 grams)

Performance data

Accuracy RSS ¹ (at constant temp)	±0.25% FS or ±1.0% of reading
Non-linearity, (BFSL)	±0.15% FS
Hysteresis	0.20% FS
Non-repeatability	0.02% FS

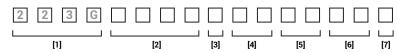
⁴Span (full scale) output factory set within ±25mV (for 5VDC output) or ±50mV (for 10 VDC *Calibrated at the factory set to with a 24VDC loop supply voltage and a 250 ohm load. *Zero output factory set to within ±0.08mA. Span (full scale) output factory set to within ±0.16mA.



Ordering information

Example part number: 223G30CPGAA11B1J

Model 223 with a Pressure Range of 0 to 3000 PSI, #4 M/M Fixed Face Seals, 4 to 20 mA Output, 4 pin Bayonet Connector, and Accuracy ±1.0% of Reading with a Calibration Certificate



[1]		[2]		[3]		[4]		[5]		[6]			[7]	
Model	P	ressure range		Pressure type	Fitting		Output		Elec. termination			Accuracy		
223G Model 223	025P	25 PSI	A	Absolute		#4 M/M fixed face seals	11	4-20mA	B1	4 pin bayonet connector	I.	_		
	050P	50 PSI	С	Compound		(2.24" end to end)	2B	0-5 VDC	06	6 ft. multi-conductor cable	, '	F	±0.25% FS w/cal. cert.	
	100P	100 PSI	G	Gauge]	#4 F/F swivel face seals	2C	0-10 VDC	D1	15-pin D-sub		+	±1.0% of reading w/	
	250P	250 PSI			BB	(3.65" end to end)	33	0.2-5.2 VDC	D9	9-pin D-sub	1 3	J	cal. cert	
	500P	500 PSI				#4 M/F swivel face seals	59	0.2-10.2 VDC			_			
	10CP	1000 PSI			BC		N1	4-20 mA ¹						
	30CP	3000 PSI				(4.25" end to end)								
	Z01P	-14.7 to 85.3 PSI			ВА	#4 M/M swivel face seals								
	Z02P	-14.7 to 235.3 PSI				(4.25" end to end)								
	Z03P	-14.7 to 985.3 PSI			2T	1/4" tube stub								
	Z05P	-14.7 to 2985.3 PSI			21	(1.85" end to end)								
	1R7B	1.7 BAR			зт	3/8" tube stubs								
	3R4B	3.4 BAR			51	(2.25" end to end)								
	007B	7 BAR			47	1/2" tube stubs								
	017B	17 BAR			4T	(2.25" end to end)								
	035B	35 BAR												
	070B	70 BAR												
	200B	200 BAR												

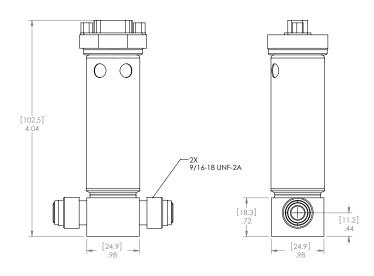
 ^1ETL certified as conforming to ANSI/ISA 12.12.01-2011 for Class 1, groups A, B, C, D, Division 2 Locations ATEX approved for EN60079-15:2005 Ex nA IICT4X-30°C \times Ta \times 80° C)

See Setra's model 224 with top access zero and span potentiometers, and additional electrical connectors

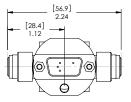
additional electrical connectors

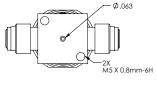
Please contact factory for configurations not shown.

Dimensions



Fitting code	Pressure fitting	"L" in. (mm)
AA	#4 M/M-fixed face seals	2.24 (57.2)
BB	#4 F/F-swivel face seals	3.05 (77.5)
BC	#4 M/F-swivel face seals	3.65 (92.7)
BA	#4 M/M-swivel face seals	4.25 (108)
2T	1/4" O.D. tube stubs	1.85 (47)
ЗТ	3/8" O.D. tube stubs	2.25 (57.2)
4T	1/2" O.D. tube stubs	2.25 (57.2)





Inches (mm)



Setra Systems, Inc. 159 Swanson Road Boxborough, MA 01719

800.257.3872 www.setra.com © Setra Systems, Inc. All rights reserved.

The Setra Systems name and logo are trademarks of Setra Systems, Inc.