SERIES H56

NorthStar[™] brand

Heavy Duty Encoder

Key Features

- **Encoder-Within-Encoder Design with Phased Array Sensor for Reliable Signal Output**
- Large Outer Bearings Isolate Shaft Loads
- Foot Mount or 56 C-Face Mount Easily Replaces BC42 and 46 Tachs
- Rugged Enclosure Rating: IP66





ENVIRONMENTAL

washdown)



Operating Temperature: -40 to +80 °C

Shock: 50 G's for 11 milliseconds duration

Enclosure Rating: NEMA4/IP66 (dust proof,

Humidity: Up to 98% (non-condensing)

Storage Temperature: -40 to +80 °C

Vibration: 5 to 2000 Hz at 2.5 G's



SPECIFICATIONS

STANDARD OPERATING CHARACTERISTICS

Code: Incremental, Optical

Resolution: 1 to 5000 PPR (pulses/revolution) Accuracy: (Worst case any edge to any other edge) ±7.5 arc-min.

Format: Two channel quadrature (AB) with optional Index (Z) and complementary outputs

Phase Sense: A leads B for CW shaft rotation as

viewed from the C-face of the encoder Quadrature Phasing: 90° ± 22.5° electrical Symmetry: 180° ± 25° electrical Index: 180° ± 25° electrical (gated with B low) Waveforms: Squarewave with rise and fall times less than 1 microsecond into a load capacitance of 1000 pf

ELECTRICAL

Input Power: (each output)

5-26 VDC at 100 mA max., not including output

Outputs:

7273 Open Collector: 40mA, sink max 7272 Push-Pull: 40mA, sink or source

7272 Differential Line Driver: 40 mA, sink or source 4469 Differential Line Driver: 100mA, sink or source

Frequency Response: 100 kHz min.

Noise Immunity: Tested to EN61326-1

Electrical Immunity: Reverse polarity and short

circuit protected **Mating Connector:**

6 pin, style MS3106A-14S-6S (MCN-N4); 10 pin, style MS3106A-18-1S (MCN-N6) Pluggable Screw-Terminal (110532-0001)

MECHANICAL

Shaft Size: 5/8" nominal

Shaft Loading: 100 lbs. radial, 50 lbs. axial

Shaft Speed: 3600 RPM max. Starting Torque: 16 oz-in max.;

Moment of Inertia: 7.9 x 10⁻⁴ oz-in-sec² Bearing Life: See table, below

Housing Material: Aluminum Shaft Material: Stainless Steel

Disc Material: Mylar (unbreakable)

Weight: 144 oz. (9 lbs.) **ELECTRICAL CONNECTIONS**

* This is a mating connector/cable assembly described in the Encoder Accessories section of this catalog.

Color-coding information is provided here for reference.

Cable # #1400419XXXX 1400209XXXX Pluggable 10 Pin Differ-6 Pin Single Screw **Encoder** ential **Ended** Terminal **Twisted Pairs** Function Pin Wire Wire Number Pin Pin Color Color RED Sig. A В RED В 3 Sig. Ā G BLK 8 Sig. B D BLU D BLU 7 BLK Sig. B Н 2 Sig. Z* Α GRN Α GRN 4 Sig. Z* ı BLK 9 WHT +V Е WHT Ε 6 С BLK Common С BLK SHIELD Shield SHIELD

NOTES:

- 1) Cable Configuration: PVC jacket, 80°C rated, spiral wrapped copper shield; 22 AWG conductors 2) Standard cable length is 10 feet but may be ordered in any length in 5 foot increments. For example, for a 20 foot cable, replace -XXXX with -0020
- 3) *Index not provided on all models. See ordering information.
- 4) "MS" Type mating connectors and pre-build cables are rated NEMA 12

Bearing Life versus Load

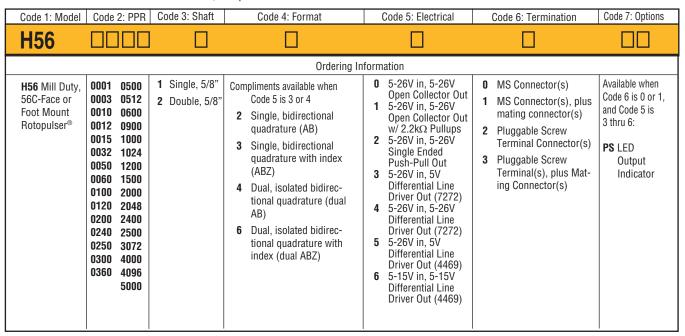
Radial	Axial	Revolutions
75	15	1.3 x 10 ¹⁰
75	25	6.4 x 10 ⁹
100	25	4.1 x 10 ⁹
100	50	1.3 x 10 ⁹



SERIES H56

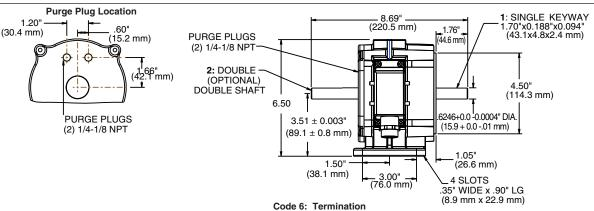
Ordering Information

To order, complete the model number with code numbers from the table below:



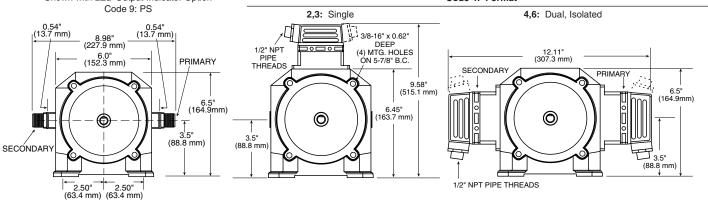
DIMENSIONS inches [mm]

Code 3: Shaft



0,1: MS Connectors Shown with LED Output Indicator Option

2,3: Pluggable Screw Terminals Code 4: Format





Customer Service:

Tel.: +1.800.873.8731 Fax: +1.847.662.4150 custserv@dynapar.com

Technical Support

Tel.: +1.800.234.8731 Fax: +1.847.662.4150 northstar.techsupport@dynapar.com

European Sales Representitive

Hengstler GmbH Uhlandstrasse 49, 78554 Aldingen Germany

www.hengstler.com Dynapar™ brand is a trademark of DYNAPAR. All rights reserved.